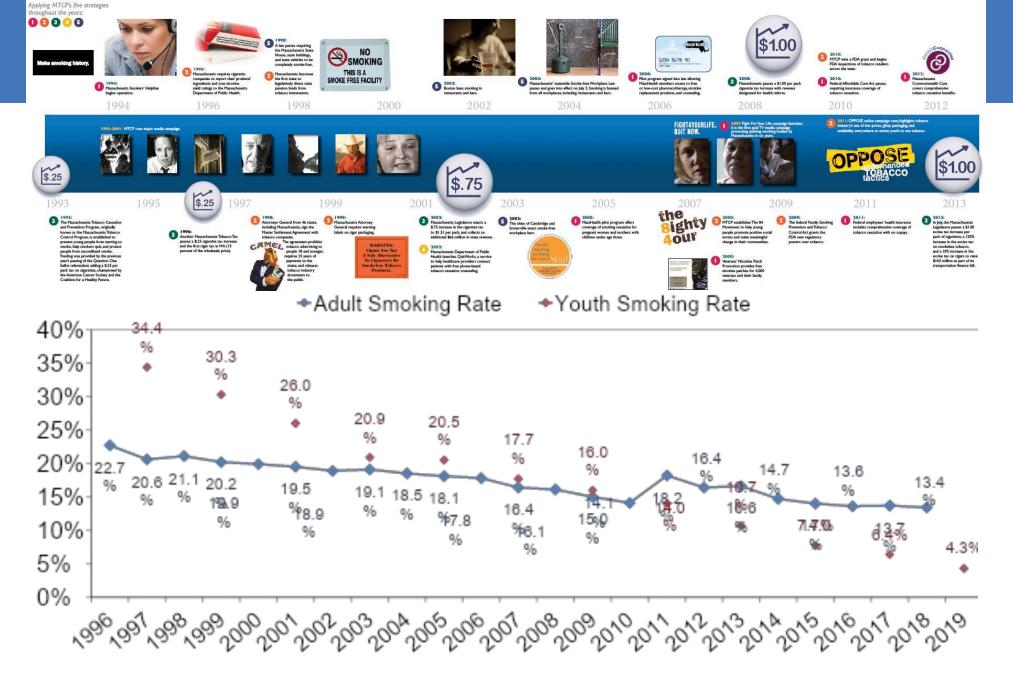
# **Tobacco Retailer Density**

Christopher Banthin, Esq., Public Health Advocacy Institute


**Massachusetts Health Officers Association Conference** 

October 26, 2022



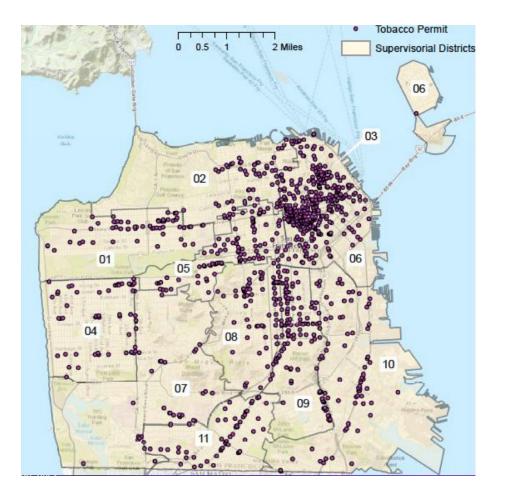
**Data Sources:** Adult smoking: Behavioral Risk Factor Surveillance System; Youth Smoking 1997–2017: MYRBS; 2019: HS MYHS

# Retail Tobacco in Your Neighborhood



# High Tobacco Retailer Density Causes:

- Normalizes tobacco use, including vaping
- Primary exposure to tobacco industry advertising
- Makes access easier
- Contributes to social and environmental inequities.
- Makes it harder to quit



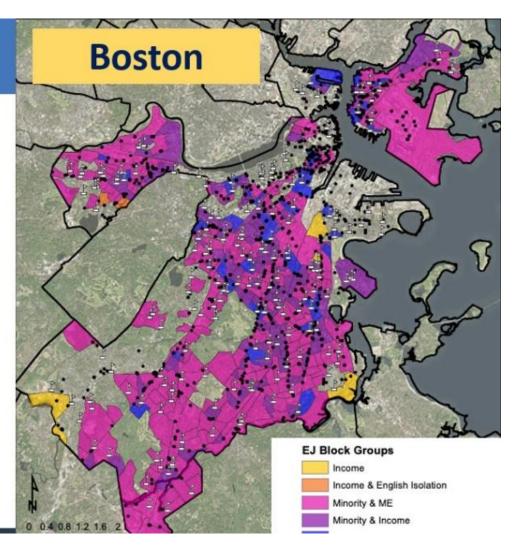
# Social and environmental inequities

### Inequities in retail **density**

Environmental justice block groups are classified as block groups that meet any of the following criteria:

- 1. 25% or more minority (M) populations (people of color)
- 2. Median household income (I) equal to or lower than \$40,673
- 3. 25% or more **English language isolation (E)** (a household in which <u>no</u> person 14 years old and over speaks English well)

EJ	% of retailer	Retail Density
Μ	45.2	1.42
M/I	19.0	1.19
M/I/E	11.8	1.65
Non-EJ	15.6	< 1.00



### Social and environmental inequities

Historical racist policies, like redlining, have concentrated people of color into communities and neighborhoods where resources have been divested

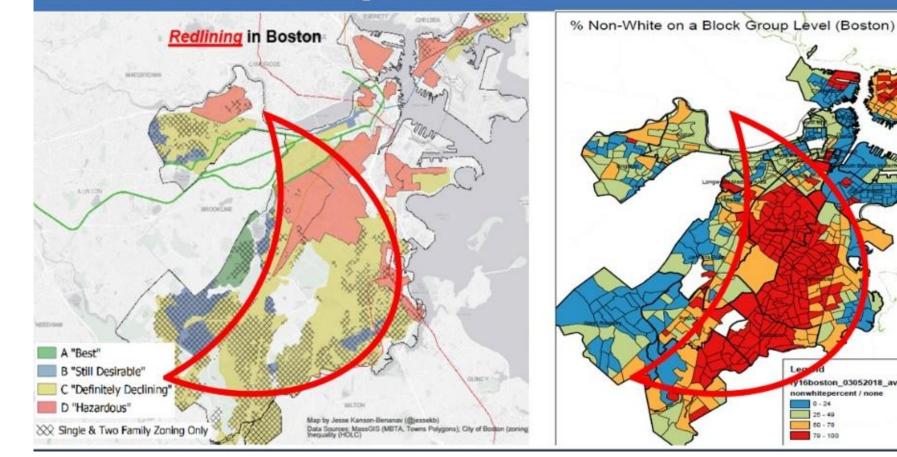
2

16boston\_03052018\_avg

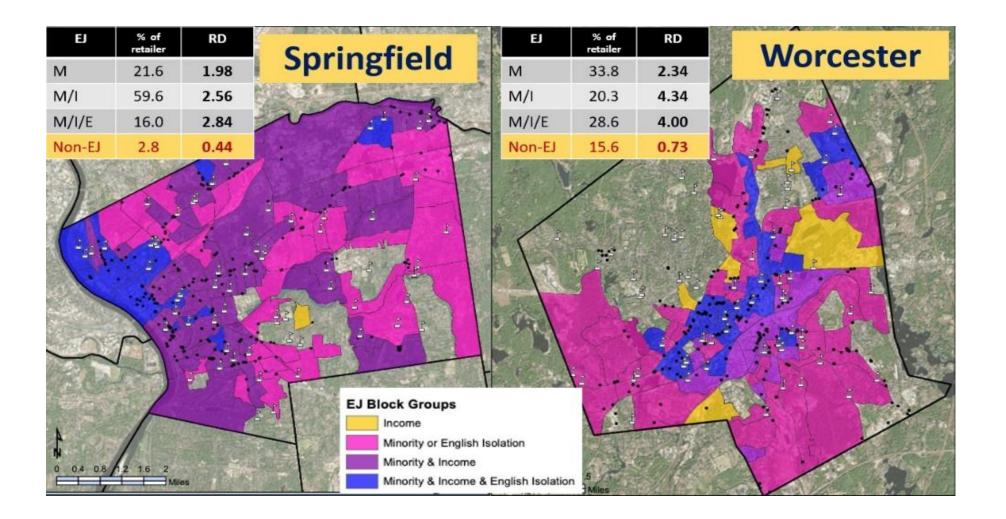
nonwhitepercent / none 0.24

60 - 78

79 - 100



### Social and environmental inequities



# Capping

Example Language:

As of the effective date of this regulation, any permit surrendered, revoked or not renewed either because a retailer no longer sells tobacco products, as defined herein, or because a retailer closes the retail business, shall be returned to the [city/town] Board of Health and shall be permanently retired by the Board of Health and the total allowable number of Tobacco Product Sales Permits shall be reduced by the number of the retired permits. [Exception for sale of businesses]

Consult with TA provider

# **Retail Density**

Example Language:

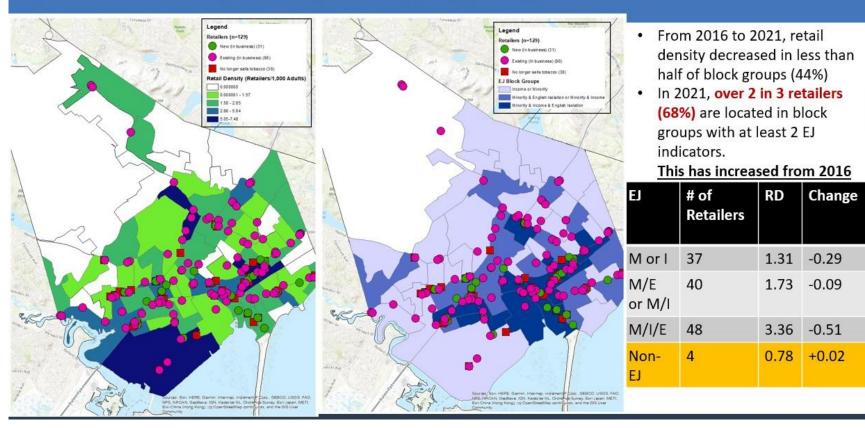
A Tobacco Product Sales Permit shall not be issued to any new applicant for a retail location within five hundred (500) feet of a public or private elementary or secondary school as measured by a straight line from the nearest point of the property line of the school to the nearest point of the property line of the site of the applicant's business premises.

A Tobacco Product Sales Permit shall not be issued to any new applicant for a retail location within five hundred (500) feet of a retailer with a valid Tobacco Product Sales Permit as measured by a straight line from the nearest point of the property line of the retailer with a valid Tobacco Product Sales Permit to the nearest point of the property line of the site of the applicant's business premises.

Consult with TA provider

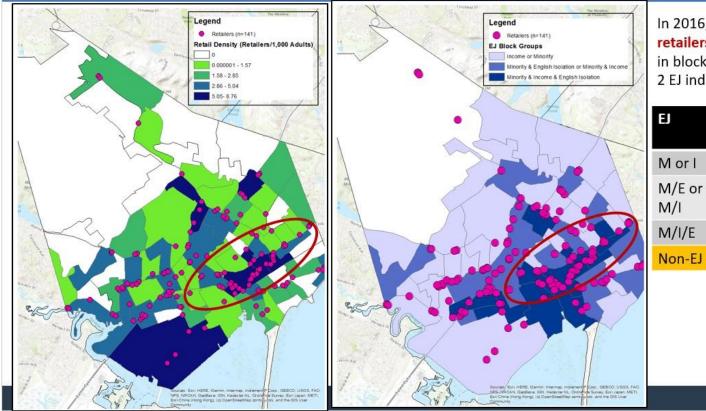
# Capping and Retail Density

#### Lynn Retail Density, 2021 (post-capping policy)



# Capping and Retail Density

#### Lynn Retail Density, August 2016 (pre-capping policy)

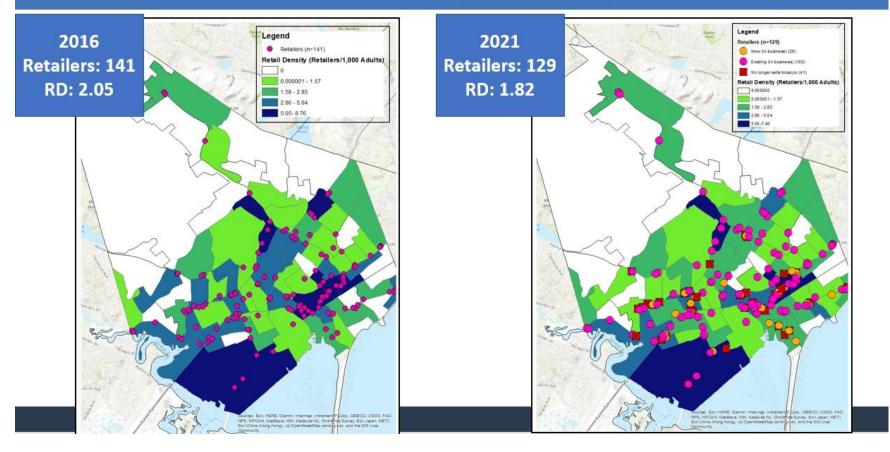


In 2016, **almost 2 and out 3** retailers (65%) were located in block groups with at least 2 EJ indicators

EJ	# Retailers	RD
M or I	45	1.60
M/E or M/I	31	1.82
M/I/E	53	3.87
Non-EJ	4	0.76

# Capping and Retail Density

A capping policy was implemented in Lynn on August 1<sup>st</sup>, 2017 From August 2016 to September 2021, retail density decreased by 11%



# Tobacco Retailer Density

Christopher Banthin, Esq., Public Health Advocacy Institute 508 655 8400 chrisbanthin@phaionline.org