

# RECREATIONAL WATER SEASON UPDATES

## MDPH Community Sanitation Program / MHOA Annual Spring Workshops

April 2022



### **Bathing Beaches**

- Exceedances of water quality criteria
- Beach postings
- Sampling locations
- Program updates for 2022
- Beach season reminders

### **Cyanobacteria Harmful Algal Blooms (CyanoHABs)**

- Cyanobacteria background
- BOH responsibilities
- Evaluating blooms & issuing public health advisories
- DPH resources

# **Bathing Beaches**



#### Single Sample Exceedance

- When an exceedance occurs, one of two actions must be taken:
  - Resample <u>that day</u>
  - Post <u>that day</u>
- Most beaches can stay open after their first exceedance, provided <u>a</u> <u>re-sample is collected the</u> <u>same day notification</u> <u>comes in</u>

#### DPH Beach Water Quality Criteria (cfu/100ml)

Beach Type	Indicator	Single Sample	Geomean
Marine	Enterococci	104	35
Freshwater	Enterococci	61	33
	E. coli	235	126

#### Post-After-1 List

Approx. 5% of beaches (~50) are required to post after a single bacteria exceedance

- History of consecutive exceedances
- Insufficient data



#### **Geometric Mean Exceedance**

- Calculate using the most recent 5 samples
- Beach must be posted after <u>any</u> exceedance of the geometric mean standard.

#### DPH Beach Water Quality Criteria (cfu/100ml)

Beach Type	Indicator	Single Sample	Geomean
Marine	Enterococci	104	35
Freshwater	Enterococci	61	33
	E. coli	235	126



### **Posting Signs**

- Must be posted at <u>all</u> entrances
- Must contain:

#### WARNING! NO SWIMMING SWIMMING MAY CAUSE ILLNESS

- Graphic (see right)
- Reason for posting
- Date issued
- BOH contact information

### Notification

- Postings must be reported to DPH during the season, regardless of posting reason
- **NEW** Online posting notification form: https://redcap.link/beach\_posting\_form





### Q: What determines if a beach should be sampled at multiple locations?

- A: Additional sample locations may be needed when beaches have:
- Features that influence hydrodynamics (mixing)
  - Jetties

• Embayments

Groins

- Peninsulas
- Pollution sources impacting particular location
  - Sewer outfall pipe
  - Stream or channel
  - Res/Com development
- No specific requirement based on beach length

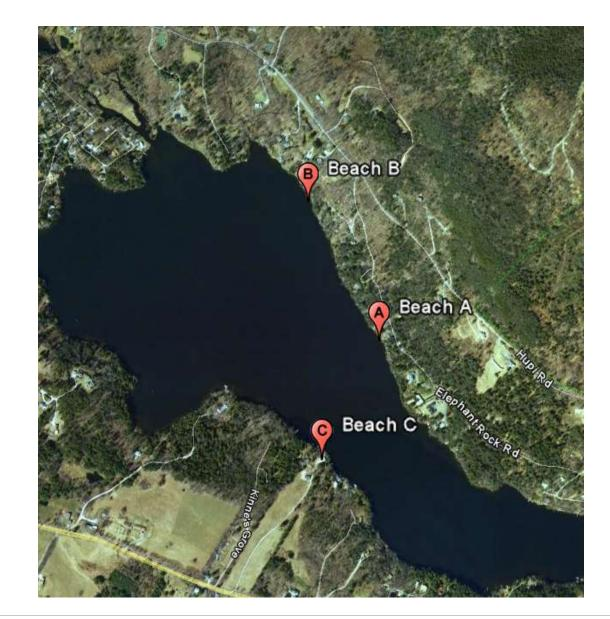




#### Q: If two beaches are right next to each other, can they take one sample?

A: Yes. As long as they meet the conditions in the regulations:

- No more than 500 shoreline meters apart
- Can't be separated by physical or human-made structures
- If the sample exceeds, all beaches close
- All operators fill out surrogate sampling form, which is approved by BOH







### New for the 2022 season

- Field blanks no longer required
- Public notification of combined/sanitary sewer overflow (CSO/SSO) events (314 CMR 16.00)
- DCR will notify BOHs of exceedances at state waterbodies
- Online training on surface water sampling methods will be available through Boston University's Local Public Health Institute



- Beach permits up to date
- Beach signs legible with correct dates of operation
- Field forms filled out completely
- Automate data submission to DPH by asking the testing laboratory to copy DPH on results emails:

### dph-beach@mass.gov

# Cyanobacteria Harmful Algal Blooms (CyanoHABs)



## **Cyanobacteria**

- Occur naturally in freshwater
- Certain environmental conditions can cause excessive growth –
  "CyanoHAB"
- Some species produce toxins called cyanotoxins
- Human & animal health impacts



In 2019, cyanoHABs were reported to have caused:

- 63 cases of human illness
- 367 cases of animal illness
- 207 animal fatalities

Source: CDC



ENCOURAGES CYANOBACTERIA GROWTH High phosphorus (P) loading

Warm temperatures

High amount of sunlight

Long water residence time

Low water turbulence

Thermal stratification of lake/pond

Low grazing / lack of predators

#### **ENVIRONMENTAL CONDITIONS**

DISCOURAGES CYANOBACTERIA GROWTH Low phosphorus (P) loading & nitrogen (N) loading Cool temperatures Limited / low amount of sunlight Short water residence time High water turbulence Vertical mixing in lake/pond

Grazing



- Local BOHs responsible for responding to reports of cyanoHABs and issuing public health advisories
- DPH/BEH provide technical assistance to BOHs dealing with cyanoHABs at recreational waterbodies
- MassDEP responsible for cyanoHABs at drinking water sources

#### **Possible actions when evaluating a potential cyanoHAB:**

- Contact MDPH/BEH for assistance
  - Online cyanoHAB reporting form: <u>https://redcap.link/HAB-Report-Form</u>
- Visual inspection
- Water quality measurements
- Test water samples for cyanobacteria and/or cyanotoxins



DPH recommends a public health advisory when at least one of the following criteria is met:

- 1. A visible cyanobacteria scum or mat is evident
- 2. Total cell count of cyanobacteria exceeds 70,000 cells/mL
- 3. Concentration of the toxin microcystins exceeds 8  $\mu\text{g/L}$
- 4. Concentration of the toxin cylindrospermopsin exceeds 15  $\mu$ g/L









Blooms can appear as scum or mats on a water's surface and resemble paint swirls/splotches in colors of:



# Bright Green, Blue, Red, Brown











### **NOT CYANOBACTERIA**



**Duckweed – tiny aquatic plant** 



Pollen – yellow/green particles with a "dusty" texture



Filamentous green algae – stringy, silky, and able to be draped over a stick



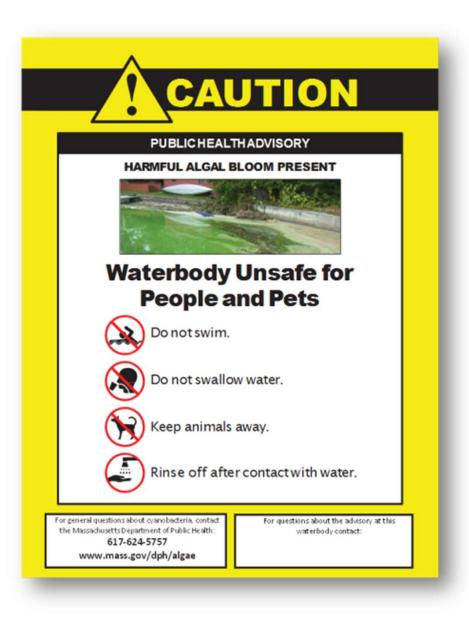


- Most advisories issued based on visual identification
- Can utilize lake/pond associations and park staff for visual monitoring
- Use of other water quality parameters





- Determine advisory extent
  - Rivers
  - Lake basins/coves
- Post signs at all access point to the water
- "WHEN IN DOUBT, STAY OUT"
- Notify DPH to have advisory added to online list

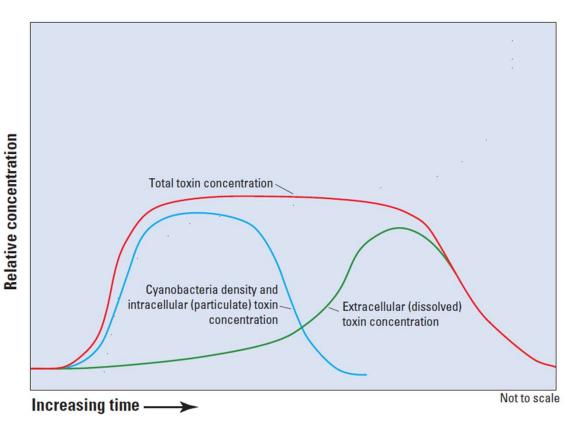






### Lifting a cyanoHAB advisory

- Start sampling once bloom has cleared
- DPH can provide sampling at public waterbodies
- Lift after two rounds of samples (collected a week apart) with results below guideline levels







## How do I get rid of a bloom?

- Must wait for the bloom to run its course
- DPH <u>does not</u> recommend the use of algaecide treatment (such as copper sulfate)

## How can I prevent blooms?

- Management strategies:
  - Maintaining septic systems and storm drains
  - Reducing application of fertilizer
  - Picking up pet waste and not feeding ducks/geese
  - Planting and/or maintaining native vegetation around the water's edge





### **NEW cyanoHAB resources:**

- Cyanobacteria in Recreational Waters Guidance document for BOHs
- Online cyanoHAB training through Boston University Local Public Health Institute
- May 18<sup>th</sup> DPH virtual statewide cyanoHAB workshop
  - Contact <a href="logan.bailey@mass.gov">logan.bailey@mass.gov</a>



**Environmental Toxicology Program** Bureau of Environmental Health Department of Public Health

Email <u>dph-beach@mass.gov</u>

#### Cyanobacteria website www.mass.gov/dph/algae

Beach website www.mass.gov/dph/beaches Logan Bailey Recreational Water Quality Section Leader Phone – 857.319.1104 Email – logan.bailey@mass.gov

Irena Draksic Environmental Analyst Phone – 617.634.2432 Email – irena.draksic@mass.gov

Yashika Dewani Beach Inspector – Cape, Islands, & Buzzard's Bay Phone – 617.624.5757 Email – yashika.dewani@mass.gov

Michael Beattie Beach Inspector – all other areas Phone – 781.445.3439 Email – mike.beattie@mass.gov